«ONIKO»

ONIKO company was created in 1992.

ONIKO is a supplier of materials and the equipment for X-ray diagnostics in Ukraine from the leading world manufacturers and is a manufacturer itself. «ONIKO» began the elaboration and production of individual x-ray protection in 2000.

Today, due to the high quality and original design, ONIKO products are known in many countries of Europe and Asia. The company offers products for individual and collective protection of the patients, personnel and children from ionizing radiation during medical X-ray examinations.

ONIKO successfully develops the systems for radiation protection. The company is constantly improving and introducing new models of personal x-ray protection that meet the highest standards. Creativity and diligence of the team, ensures the company's reputation as an innovative provider of reliable products of the highest quality. The increasing demands of modern medical technology are met through continuous dialogue with customers.

In 2012 the branch of the company – ONIKO-Europe in Prague (Czech Republic) was created which now operates successfully and supplies ONIKO products to the EU.

Product Information

Comfort and quality

The quality requirements to the production of clothing for radiation protection are stricter than ever. Modern diagnostic and therapeutic procedures based on the effects of radiation, require the increase of the time for wearing protective clothing. Protection requirements vary for different applications. The policy of ONIKO company allows to offer the approved and the widest range of models.

Protective material

Vinyl is a material which provides good protection for the users. It satisfies the basic ergonomic requirements, especially for long time investigations with X-ray protective clothing. Our company pays special attention to the unique design and optimum workmanship. Modern manufacturing technology and constant quality control ensures that the concept of our brand users receive a proper assessment. Oniko offers products from the following types of vinyl:

- «Bi-layer Low Lead» revolutionary Bi-layer material that is the lightest, most flexible and durable material in the market today;
- «Bi-layer Lead Free» revolutionary Bi-layer lead free material;
- «Light Weight Lead Vinyl» 5% lighter than «Vinyl Standard», the most popular lead vinyl material, is used as basic
- «Super Light Lead Vinyl» 15% lighter than «Vinyl Standard»;
- «Vinyl Lead Free» lead free vinyl which 15% lighter than «Vinyl Standard».

ONIKO offers products with lead equivalent Pb = 0,25 mm, 0,35 mm, 0,50 mm or 1 mm. Pb 0,25 mm is at the back of the x-ray protection, unless different is specified. The effectiveness of protection was tested in the X-ray tube voltage of 100 kV. We can make products with different lead equivalent upon customer request.

The outer cover

For the current production range of X-ray protection the brand-new outer material coating is applied. It sturdy fabric of the highest quality. The protective clothing with an outer coating meets all hygienic requirements of medical industry. The material is produced as a protective coating that stays fresh and clean and it will last lifetime. This material made of PES knitted fabric substrate and Polyurathane coating. It is washable, waterproof, bielastic and extra resistant to light. This material is available in 7 nice modern colors. See color options below:



Safety quarantee

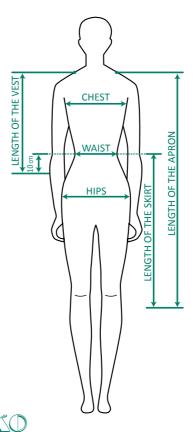
ONIKO X-rays protection meets all modern requirements and standards. The products are qualified by European legislation IEC 61331-3 «Protective devices against diagnostic medical X-radiation».

ONIKO products are certified in accordance with the applicable CE standard: EU Directive 89/686/EU (Personal Protective Equipment).

Trademark ONIKO guarantees clearly structured management quality in the development and manufacture of products, which is certified to compliance with standards ISO 9001:2008

How is the right product size chosen?

Customer can choose the size of the X-ray protection means based on measurements of the chest, waist, hips and length.



Length of the apron is measured from the mid-point of the shoulder below knees.

Chest is the circumference that is measured by wrapping the tape around the torso just below the armpits.

Waist is the circumference that is measured by wrapping the tape around the waist.

Hips is the circumference that is measured by wrapping the tape around the hips at the most protruding parts of the body.

Length of the vest is measured from the mid-point of the shoulder to 10 cm below waist.

Length of the skirt is measured from waist below knees.

ONIKO manufactures X-Ray Protection under individual requests.

Required information for standard order

To make the standard order of our products please provide the following information:

- 1. Model code and model name;
- 2. Lead equivalent;
- 3. Size and length;
- 4. Type of vinyl;
- 5. Color;
- 6. Execution (male or female);
- 7. Quantity;

For example:

ON-RA207 Protective waistcoat ⁽¹⁾; 0,35mm ⁽²⁾; Medium 100 cm ⁽³⁾; Light Weight Lead Vinyl ⁽⁴⁾; Blue ⁽⁵⁾; male ⁽⁶⁾ 2pcs ⁽⁷⁾.

Recommended aplication for personal x-ray protection

	<u>'</u>								
				T	ype of x-ray	examination	n		
Model	Name	Fluoroscopy	Radiography	Urography	Angiography	Mammography	Dental Radiology	Interventional Radiology	Computer Tomography (CT)
		for Chi	ldren						
ON-RP 102	Dental apron						+		
ON-RP 104	One-side apron	+	+	+	+				
ON-RP 105	Shield pelerine						+		
ON-RP 107	Shield pelerine for panoramic shots						+		
ON-RP 108	Hip shield		+						
ON-RP 110	Front apron for gonad shielding	+	+	+	+				
ON-RP 116	Protective skirt	+	+	+	+				
ON-RP 117	Gonad Protection Kit with Belt	+	+	+	+				
		for Pat	ients						
ON-RP 101	Shield collar small	+	+	+	+	+		+	+
ON-RP 103	Dental apron standard						+		
ON-RP 106	Shield pelerine						+		
ON-RP 107	Shield pelerine for panoramatic shots						+		
ON-RP 111	Front apron for gonad shielding standard	+	+			+			
ON-RP 112	Male gonad shield		+						
ON-RP 113	Female ovarian shield		+						
ON-RP 114	Shield plates kit №1		+						
ON-RP 115	Shield plates kit №2		+						
ON-RP 117	Gonad Protection Kit with Belt	+	+	+	+				
		for Pers	sonnel						
ON-RA 202	One-side apron "Standard"	+		+	+			+	
ON-RA 203	One-side surgical apron, with shoulder straps							+	
ON-RA 204	One-side surgical apron, with belt							+	
ON-RA 206	Protective skirt standard	+		+	+			+	
ON-RA 207	Protective waistcoat	+		+	+			+	
ON-RA 208	Waistcoat with increased front overhang	+		+	+			+	
ON-RA 213	Protective shoe covers			+	+			+	
ON-RA 214	One-side apron with shoulder straps	+		+	+			+	
ON-RA 215	Protective headgear			+	+			+	
ON-RA 217	Protective glove with open inner hand	+		+	+			+	
ON-RA 218	One-side apron "Comfort"	+		+	+			+	
ON-RA 218w	One-side apron with increased width «Comfort»	+		+	+			+	
ON-RA 219	Shield collar	+		+	+			+	
ON-RA 220	Shield collar large	+		+	+			+	
ON-RA 221	Sleeveless coat with belt	+		+	+			+	
ON-RA 301	Protective spectacles	+		+	+			+	





SLEEVELESS COAT WITH BELT

MODEL ON-RA 221

Model ON-RA 221 it is classical comprehensive protection provides a high degree of protection from radiation as well as comfort and good abutting on the figure.

The coat is intended to protect the body's front part from the throat up to shank, including shoulders and clavicles, and the body's back from scapula including pelvisbones, hips and from the side up to waist.

The belt, distribute the part of weight from shoulders to waist.



Lead equivalent:

Front: 0,25 mm Pb 0,35 mm Pb and 0,50 mm Pb Back: not less than 0,25 mm Pb Select the size and length according to tables,

depending on the chest and height of the user.

Chest (cm)	Recommended Size
84-93	X-Small
94-103	Small
104-113	Medium
11/1122	Largo

X-Large



(cm)	Length (cm)
150-155	90
156-160	95
161-165	100
166-170	105
171-175	110
176-180	115
181-185	120
186-190	125
191-195	130

Height Pecommended



ONE-SIDE APRON WITH INCREASED WIDTH «COMFORT»

MODEL ON-RA 218W

The model is specifically designed to reduce the shoulders burden of personal during long-time X-ray examinations interventive radiology. Increased width of the apron, provide additional protection of a side breast and thighs.



The broad stretch insert on the back panels of the One-side apron «Comfort» provide an exceptional wearing comfort and provides abatement of spinal loading. The apron fits properly, is comfortable and easy to put on and take off.

Lead equivalent:

Front: 0,25 mm Pb, 0,35 mm Pb Back: not less than 0,25 mm Pb

Select the size and length according to tables, depending on the chest and height of the user.

1 .	,
Chest (cm)	Recommended Size
84-93	X-Small
94-103	Small
104-113	Medium



Height (cm)	Recommended Length (cm)
150-155	90
156-160	95
161-165	100
166-170	105
171-175	110
176-180	115
181-185	120
186-190	125
191-195	130





ONE-SIDE APRON «COMFORT»

MODEL ON-RA 218

The new model is specifically designed to significantly reduce the shoulders burden of personal during long-time x-ray examinations.



The apron is intended to protect the body's front part from the throat up to shank, including shoulders, clavicles and knees. The broad stretch insert on the back panels of the Oneside apron «Comfort» provide an exceptional wearing comfort and provides abatement of spinal loading.

The apron fits properly, is comfortable and easy to put on and take off.

Lead equivalent:

Front: 0,25 mm Pb, 0,35 mm Pb and 0,50 mm Pb Back: not less than 0,25 mm Pb

Select the size and length according to tables, depending on the chest and height of the user.

acpending on the enest			
Chest (cm)	Recommended Size		
84-93	X-Small		
94-103	Small		
104-113	Medium		
114-123	Large		
124-133	X-Large		



(cm)	Length (cm)
50-155	90
56-160	95
61-165	100
66-170	105
71-175	110
76-180	115
81-185	120
86-190	125
91-195	130

ONE-SIDE APRON WITH SHOULDER STRAPS

MODEL ON-RA 214

Model ON-RA 214 is the most popular model of one-side apron that:

- provides complete frontal protection the body's front part from the throat up to shank,including knees;
- easy to put on and take off;
- adjoins the body owing to the structure of a strap with elastic inserts (elastic band), creating a constant tension.



The wide straps with Velcro on the back panels ensure individual adjustment, good fit and shoulder comfort, even during long wearing periods.

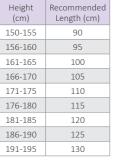
Lead equivalent:

Front: 0,25 mm Pb, 0,35 mm Pb and 0,50 mm Pb Back: not less than 0,25 mm Pb.

Select the size and length according to tables, depending on the chest and height of the user.

acheman 9 on the enest a				
Chest (cm)	Recommended Size			
84-93	X-Small			
94-103	Small			
104-113	Medium			
114-123	Large			
124-133	X-Large			









ONE-SIDE APRON STANDARD

MODEL ON-RA 202

Classical model is well-established for shortterm routine radiography examinations, provides complete frontal protection.



The apron is intended to protect the body's front part from the throat up to shank, including shoulders, clavicles and knees.

Wide back panels provide extra protection of upper back and axilla. Due to good weight distribution model is very convenient to use.

This model also suited as protective clothing for accompanying personnel.

Lead equivalent:

Front: 0,25 mm Pb, 0,35 mm Pb and 0,50 mm Pb Back: not less than 0.25 mm Pb

Select the size and length according to tables, depending on the chest and height of the user.

depending on the chest			
Chest (cm)	Recommended Size		
84-93	X-Small		
94-103	Small		
104-113	Medium		
114-123	Large		
124-133	X-Large		



Height (cm)	Recommended Length (cm)
150-155	90
156-160	95
161-165	100
166-170	105
171-175	110
176-180	115
181-185	120
186-190	125
191-195	130



ONE-SIDE SURGICAL APRON, WITH SHOULDER STRAPS

MODEL ON-RA 203

The construction of the apron permits to take it off from beneath the surgical aseptic clothes upon finishing the work with scattered radiation.

The apron is intended to protect the body's front part from the throat up to shank, including knees.

Adjustable Velcro panels provide improved fit.



Lead equivalent:

Front: 0,25 mm Pb, 0,35 mm Pb and 0,50 mm Pb Back: not less than 0,25 mm Pb

Select the size and length according to tables, depending on the chest and height of the user.

Chest (cm)	Recommended Size
84-93	X-Small
94-103	Small
104-113	Medium
114-123	Large
124-133	X-Large



Height (cm)	Recommended Length (cm)
150-155	90
156-160	95
161-165	100
166-170	105
171-175	110
176-180	115
181-185	120
186-190	125
191-195	130





ONE-SIDE SURGICAL APRON, WITH BELT

MODEL ON-RA 204

The one-side surgical apron is intended to protect the body's front from the throat up to shank, including knees.



Due to the belt it provides optimum weight distribution from the shoulders to the waist, that is very important for long-term surgical operations.

The belt is integral part of the apron straps which are fixed on the back by the wide velcro. The belt are fixed at the front by the fastener. Moreover, the light mesh fabric straps provides weight reduction and improves good air ventilation of the back.

Lead equivalent:

Front: 0,25 mm Pb, 0,35 mm Pb and 0,50 mm Pb Select the size and length according to tables, depending on the chest and height of the user.

Chest (cm)	Recommended Size	
84-93	X-Small	
94-103	Small	
104-113	Medium	
114-123	Large	
124-133	X-Large	



Height (cm)	Recommended Length (cm)
150-155	90
156-160	95
161-165	100
166-170	105
171-175	110
176-180	115
181-185	120
186-190	125
191-195	130



PROTECTIVE WAISTCOAT

PROTECTIVE SKIRT STANDARD

MODEL ON-RA 207

MODEL ON-RA 206

All around protection that is comfortable to wear through optimum weight distribution with vest and skirt. The skirt takes the weight off the shoulders. The structure of a separate use of a vest and skirt helps to improve the ventilation of the body.

Protective waistcoat and skirt are easy to put on and take off. Fasteners- «Velcro» front on the vest and skirt also provide individual adjustment.

Protective waistcoat and skirt has male and female versions.

protect the front and the back side of thorax gonad and hip bones from all sides. and internal organs of personnel.



Comfortable design with stickers provides a universal size of the waistcoat. In the place of overlap the lead equivalent doubles.

C E 1024

Back: 0,25 mm Pb.

Lead equivalent:

Select the size and length according to tables, depending on the chest, hips and height of the user. Protective skirt ON-RA 206 Protective waistcoat ON-RA 207

Chest (cm)	Recommended Size
64-73	X-Small
74-83	Small
84-93	Medium
94-103	Large
104-113	X-Large

82-91 92-101 102-111 112-121 122-131

Recommended Length, (cm) Height (cm) 50 150-170 55 60 65 171< 70

The protective waistcoat is intended to The protective skirt is intended to protect



In contrast to the apron the skirt hides the pelvis zone from all sides, thus more efficiently protects genitals from scattered radiation.

Lead equivalent:

Front: 0,25 mm Pb, 0,35 mm Pb and 0,50 mm Pb. Front: 0,25 mm Pb, 0,35 mm Pb and 0,50 mm Pb. Back: 0,25 mm Pb

Hips (cm) Waist (cm) Recommended Size

1	***************************************	necommenaca bize			
	64-73	X-Small			
	74-83	Small			
	84-93	Medium			
	94-103	Large			
	104-113	X-Large			
d Length, (cm)					

WAISTCOAT WITH INCREASED FRONT OVERHANG **MODEL ON-RA 208** The protective waistcoat with increased front

overhang is intended to protect the front and the back side of the thorax. This product differs from the basic waist coat by its bigger length and wrap over, covers the upper part of the body from all the sides, enabling effective protection from the scattered radiation. The structure of a separate use of a vest and skirt helps to improve the ventilation of the body and unloads shoulders.

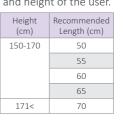
The waistcoat has male and female versions.

Lead equivalent:

Front: 0,35 mm Pb and 0,50 mm Pb. Back: 0.25 mm Pb.

Select the size and length according to tables, depending on the chest and height of the user.

Chest (cm)	Recommended Size		Height (cm)	Recommend Length (cm
84-93	X-Small		150-170	50
94-103	Small			55
104-113	Medium			60
114-123	Large			65
124-133	X-Large		171<	70







BELT FOR APRONS

MODEL ON-RA 222

The belt for aprons is put over the two-sided heavy apron to distribute the part of weight from shoulders to waist. This belt with a soft back does not have any tensile details. An additional wide insert helps to reduce the strain in zone of lumbus.

Waist (cm)	Recommended Size
64-73	X-Small
74-83	Small
84-93	Medium
94-103	Large
104-113	X-Large





PROTECTIVE SHOE COVERS

MODEL ON-RA 213

Protective shoe covers are designed to protect shins and feet against X-rays.

The upper part of the shoe covers are put on the shins of both legs and fixed with textile hook and loop fasteners.

To protect the foot, the lower part is attached to the upper one also with a hook and loop fastener.



Lead equivalent: 0.35 mm Pb and 0.50 mm Pb.



C E 1024



SHIELD COLLAR

MODEL ON-RA219

Large thyroid shields are intended to protect the thyroid glands, providing also sternum protection. The collar with smaller width is created for surgeons, who work in the radiology sphere.

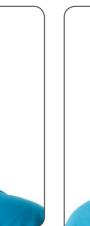
Lead equivalent: 0,35 mm Pb and 0,50 mm Pb The product is available in two sizes:

Neck width (cm)	Bib width (cm)	Length (cm)
6	17	60
8		

Allows apply to neck size 38-42 cm.



C E 1024



SHIELD COLLAR LARGE

MODEL ON-RA220

Thyroid gland is highly sensitive to radiation and requires special protection.

Large thyroid shields are intended to protect the thyroid glands, providing also sternum protection. The unique design of the Shield collar large provides exceptionally comfortable and effective protection. The collar with smaller width is created for surgeons, who work in the radiology sphere.

The width and length of collars can be produced in view of the consumer wishes. The collar is attached on the neck by a textile fastener (Velcro)

Lead equivalent: 0,35 mm Pb, 0,50 mm Pb. The product is available in three sizes:

The product to divandate in time of sizes.				
Neck circle	Neck height	Bib width	Length	
(cm)	(cm)	(cm)	(cm)	
32-36	5	15	47	
	7	17		
37-41	5	15	54	
	7	17		
42-46	5	15	60	
	7	17		



C E 1024



PROTECTIVE HEADGEAR

MODEL ON-RA 215

The protective headgear is intended to protect head. It is created mainly for the personnel as an addition to other products for protection against ionizing radiation. An original design enables to change its size from 46 to 64.

Lead equivalent: 0.35 mm Pb and 0.50 mm Pb.





PROTECTIVE SPECTACLES

MODEL ON-RA 301

The eye lens are extremely sensitive to x-ray The protective spectacles are specially designed to protection eyes during x-ray application in

Available spectacles lead equivalent: 0,8 mm Pb and 0,9 mm Pb



X-RAY PROTECTIVE GLOVE WITH OPEN INNER HAND

MODEL ON-RA 217


X-ray protective gloves with an open inner hand especially designed for many tasks which require wokring in the radiation field or in the immediate vicinity of the radiation field.

For intricate tasks, the user can move and grip objects with fingers while having the back and sides of the hand still shielded from radiation.

These gloves can be used in veterinary medicine for holding animals during x-ray examination.







Lead equivalent: 0,25 mm Pb, 0,35 mm Pb and 0,50 mm Pb









X-RAY PROTECTION FOR PATIENT

DENTAL APRON STANDARD

MODEL ON-RP 103

The product is designed for patient protection while standing or sitting for all types of the dental x-ray examination.



The apron design provides protection of thyroid gland, thorax, upper back and gonad. Moreover, it provides maximum comfort and convenience

Lead equivalent:

0,25 mm Pb, 0,35 mm Pb and 0,50 mm Pb. Base size: length 80 cm, wide 60 cm.







FRONT APRON FOR GONAD SHIELDING STANDARD

MODEL ON-RP 111

The front apron is intended to protect genitals from the side of X-ray beam during thorax and digestion internal examination, during mammography and angiography.

The belt with textile fastener ensures easy and quick apron putting on and off and its safe fixation on the waist.



Lead equivalent: 0,50 mm Pb.

Select the size and length of the tables, depending on the parameters: hips and height of the patient.

Hips (cm)	Height (cm)	Width (cm)	Length (cm)
>98	145-170	40	37
99-128	> 170	45	40





SHIELD PELERINE FOR PANORAMATIC SHOTS

MODEL ON-RP 107

The protective pelerine for panoramic shots is used for the X-ray examination of jawdental systems on a orthopantomograph.



Construction of the pelerine provides protection of the front side of the body and also shoulders, shoulder blades and spine, providing a whole examination of dental and jaw line on the X-ray pattern.

The apron is placed on patient's shoulder and fixed with textile fastener (Velcro).

Lead equivalent: 0,35 mm Pb.

Base size: length 60 cm, wide 55 cm.







SHIELD PELERINE

MODEL ON-RP 106

The X-ray protective collar (pelerine) is intended to protect the thyroid gland.

It also protects the upper thorax and shoulder during X-ray dental examination.



Lead equivalent: 0,35 mm Pb Base size: length 70 cm, wide 60 cm.

C € 1024

GONAD PROTECTION KIT WITH BELT

MODEL ON-RP 117

Gonad and ovary protection kit for children and adults is used for vertical and horizontal medical X-ray examinations of patients.

The model is easy and quick to put on.

Suitable size is adjusted on the Velcro belt. The belt is made of roentgenolucent material.

Set consists of the belt and a four protectors in each sizes:

	Adult set	Children set
1	10 x 8 cm	5 x 5 cm
2	14 x 10 cm	7 x 5 cm
3	8 x 12 cm	4,5x 6 cm
4	13 x 20 cm	6,5 x 10 cm

Protectors No. 1 and 2 are designed to ovaries protection, protectors No. 3 and 4 are designed to testes protection.

Lead equivalent: 1,0 mm Pb





MALE GONAD SHIELD

MODEL ON-RP 112

The gonad shield is intended to protect men's genitals during X-ray examination in the pelvis zone. It covers penis and scrotum.

The Velcro fastener gives stability when correctly adjusted.



Lead equivalent: 0,50 mm Pb, 1,00 mm Pb. Base size: length 27 cm, wide 34 cm.





FEMALE OVARIAN SHIELD

MODEL ON-RP 113

The ovary protection is intended to protect women genitals during X-ray medical examination in the pelvis zone.



The radiation exposure of the female gonads is significantly lowered without hindering the diagnostic techniques

Lead equivalent: 1,00 mm Pb

Base size: length 20 cm, wide 9 cm.



SHIELD COLLAR SMALL

MODEL ON-RP 101

The protective collar (small size) is intended to protect thyroid glands.

The width and length of collars can be produced in view of the consumer wishes. The collar is attached on the neck by a textile fastener (Velcro).

Lead equivalent: 0,50 mm Pb.

The base sizes of the product is in the table.

Width (cm)	Length (cm)
5	60
8	60





SHIELD PLATES KIT Nº1

MODEL ON-RP 114

Shield plates kit-1 is intended to protect some organs zone (mainly genitals) of the patient. The set consists of 6 plates of different sizes and forms.

C E 1024

Lead equivalent: 0,50 mm Pb

The set includes:

- rectangular plate 10 x 40 cm 3 pcs;
- rectangular plate with rounded edges 10 x 40 cm - 1 pc;
- square plate 10 x 10 cm − 1 pc;
- circular plate diameter 10 cm 1 pc.



SHIELD PLATES KIT Nº2

MODEL ON-RP 115

Shield plates kit-2 is intended to form the X-ray irradiation field for patient.


The set consist of 4 plates of equal size of 20 x 50 cm.

The set is put on the patient, confining the field of interest. At the same time not only the protection of patient from the unused radiation is provided but also the quality of X-ray picture is improved due to the scattered radiation reduction.

The plates are connected using textile fasteners (Velcro).

Sheets also can be used for a radiation beam limiting while shooting an object in different projections on one film. Herewith, depending on the pressure on the tube, a proper quantity of sheets are laid on top of one another on the X-ray cassette.

Lead equivalent: 0,50 mm Pb







X-RAY PROTECTION FOR CHILDREN

SHIELD PELERINE FOR PANORAMIC SHOTS **FOR CHILDREN**

MODEL ON-RP 107 FOR CHILDREN

The protective pelerine for panoramic shots is used for the X-ray examination of jaw dental systems.



Construction of the pelerine provides protection of the front side of the body and also shoulders, shoulder blades and spine, providing a whole examination of dental and jaw line on the X-ray pattern.

The shield pelerine is placed on patient's shoulder and fixed with textile fastener (Velcro).

This model is designed for children 5- 11 years.

Lead equivalent: 0,35 mm Pb

Base size: length 35 cm, wide 32 cm.



PROTECTIVE SKIRT **FOR CHILDREN**

MODEL ON-RP 116

The child protective skirt is intended to protect gonads and hip bones from all sides.

Comfortable design with stickers provides a universal size of skirt. In the place of overlap the lead equivalent doubles.



Advantages: the belt with velcro fastener ensures easy and quick putting on and off and its safe fixation on the waist.

Lead equivalent: 0,35 mm Pb and 0,50 mm Pb. Select the size and length according to tables, depending on the age.

Age	Width (cm)	Length (cm)
3-7	40	35
7-11	45	40



SHIELD PELERINE FOR CHILDREN

MODEL ON-RP 105

The children pelerine is intended to protect the thyroid gland and the thorax internal organs during making an X-ray examination of teeth and jaw-bone.



Lead equivalent: 0.35 mm Pb. Base size: length 55 cm, wide 50 cm.





FRONT APRON FOR GONAD SHIELDING FOR CHILDREN

MODEL ON-RP 110

The front apron is intended to protect genitals from the side of X-ray beam during thorax and digestion internal examination.

Advantages: the belt with textile fastener ensures easy and quick putting on and off and its safe fixation on the waist.



Lead equivalent: 0,35 mm Pb 0,50 mm Pb Select the size and length according to tables, depending on the age.

Age	Width (cm)	Length (cm)
3-7	25	20
7-11	30	30
7-11	30	30

C E





CE 22

DENTAL APRON FOR CHILDREN

MODEL ON-RP 102

The dental apron is intended to protect teeth and jaw-bone during making an X-ray.



The apron design provides with protection of thyroid gland, thorax, upper back and gonad.

The apron is placed on patient's shoulder and fixed with textile fastener (Velcro).

Lead equivalent: 0,25 mm Pb, 0,35 mm Pb and 0,50 mm Pb.

Select the size and length according to tables, depending on the age.

Age	Width (cm)	Length (cm)
3-7	40	55
7-11	45	65





ONE-SIDE APRON FOR CHILDREN

MODEL ON-RP 104

The apron is intended to protect the body's front part from throat up to shank below knees.



It is used during head, jaw, dental system and limb examination. The apron is placed on patient's shoulder and fixed with textile fastener (Velcro).

Lead equivalent: 0,25 mm Pb, 0,35 mm Pb and 0,50 mm Pb.

Select the size and length according to tables, depending on the age.

Age	Width (cm)	Length (cm)
3-7	42	70
7-11	46	75



MODEL ON-RP 108

Hip Shield is designed for gonad protection during X-ray examination of the hips for dysplasia diagnosis of 3-10 months age infants.

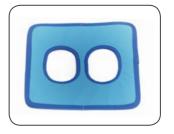
HIP SHIELD FOR CHILDREN

On the axis of the product there are arrows to adjust the plate to the right position.

Lead equivalent: 0,50 mm Pb

Size: length 20 cm, wide 20 cm.





Application of the Hip shield for x-ray diagnostics of hips dysplasia







 \sim 24

FIXATION OF INFANTS DURING X-RAY EXAMINATION

MODEL ON-FX18522

Multifunctional fixation for infants during X-ray examination is meant to be used to fix infants of the age from 0 to 18 months. The fixation can also be used for other medical investigations.

The device allows examinations in several projections with the possibility of changing 3 positions of the cradle.

The cradle has an overall dimension of 860x220x45 mm and allows to fix the infant securely, preventing the possibility of the dynamic image blur because of the child's movement. The cradle is made of roentgenolucent material – carbon fiber. Due to the radiolucency of the material, there is no need to increase radiation dose to get a high-quality shot.

The device enables examinations together with any X-ray machine.

Dimensions: 600x685x1500 mm (WxDxH)

Weight: 13 kg

Cradle dimensions: 220x45x860 mm (WxDxH)





COLLECTIVE X-RAY PROTECTION FOR MEDICAL RADIOLOGY DEPARTMENTS

LATERAL AND UNDER SCREEN X-RAY SHIELD

The under screen apron is intended to protect the personnel from the scattered X-ray radiation during radiological examination.



The apron is set on the detachable screen device of the turning table holder of the radiodiagnosis system.

Lead equivalent Pb=1,0 mm.

PROTECTIVE GLASS

The protective glass – is a plain glass plate for X-ray radiation protection. It is used in collective protection means (observation window, transfer window). Maximum size is 1400 x 2800 mm.

Lead equivalent is Pb=1,6 - 6,4 mm.





PROTECTIVE SCREENS, CURTAINS, DIVISIONS AND SHUTTERS

The protective screens and curtains are intended to protect personnel in the different purpose X-ray rooms.

There are produced of different overall dimensions by the request of customer.

Interventive radiology screens can be attached directly to the X-ray unit in the form of umbrella, as well as to surgical tables to protect the bottom of the table.

The recommended lead equivalent for this product is Pb=0,25 mm.

Lead equivalent Pb=0,25, 0,35, 0,5, 1,0 mm.







